

CATALOG#		TYPE	
JOB NAME	WATTAGE	VOLTAGE	

# SmartLED™ MRI Lighting System

7" RGBW Sealed & Gasketed Downlight

Hybrid MRI and Intraoperative MRI Applications

## **Specifications**

### **Delivered System Performance**

- Nominal lumens: -750L; see photometric data for specific color lumens
- Distribution: WFL Quad chip RGBW
- Fully sustainable: removable for servicing

### **Thermal Management System**

Aluminum heat sink and components for cool operation, long life, and low maintenance

### SmartLED™ MRI Lighting System Required

- Kirlin DMX remote driver modules, cabinet, and RFI filters required for operation
- Components ordered separately, see MRI-**DMXPS**

### SmartLED™ Emergency Backup System

- EMI-21220 or EMI-03120 available for emergency power
- See specification sheet; order separately

### **Trim and Lens Assembly**

- White aluminum self-flanged trim
- Regressed tempered prismatic spread lens

### **IP65 Sealed and Gasketed**

- Liquid silicone seal between trim and lens Closed cell housing flange gasketing seals
- trim to housing,
- Closed cell trim flange gasketing seals flange to ceiling,
- Closed cell gasketing on bottom pan seals housing to ceiling O-rings seal stainless steel fasteners to trim

### **Acrylic Enameled Aluminum Housing**


- Rustproof and corrosion resistant: exceeds 1000 hour ASTM 5% salt spray test; all components fully sustainable
- Shallow depth for restricted plenums
- Cool operation extends component life
- Modular design; visible and fully serviceable through aperture
- Built-in plaster flange

### **Color & Controls**

- Quad chip RGBW LEDs provide rich color palette for full spectrum expression
- DMX control via Kirlin DMX wall panel MRI-

Wall panel ships preloaded with standard scene configuration and presets - consult factory for custom programs

## MRR-07340



- Installation & HardwareRequires minimum 18 AWG twisted pair shielded wire from SmartLED MRI driver modules, to filter, and included 35' RJ-45 cable from filter to luminaire
- Recesses in ceilings up to 1-1/8" thick
- Aluminum 27" hanger bars with adjustable mounting brackets (2) supplied.

### UL, C-UL (Canada) Listings

- Wet, damp or dry locations, covered ceilings
- Type IC: for direct contact with insulation

### **IEC & FCC Compliance**

• FCC Part 15 certified for EMI/RFI emissions

### **FIVE YEAR Limited Warranty**

Complete fixture, must be installed with all SmartLED™ components















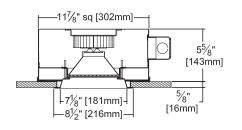
## **Options and Ordering Configuration**

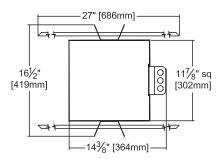
(Example: MRR-07340-1500L-RGB4-BGT)

Must Specify		Optional			
Model	Lumens	CCT & CRI	Trim & Lens Options	Other Options	
MRR-07340					
	-750L	-RGB4: RGB + 4000K 80+ CRI	(Blank): White aluminum self-flanged downlight cone with lens above	(Blank): None	
				Other Options	
			Trim Finishes	-99: Special modification; consult factory	
			-94: Custom color; consult factory	Cor openia mounication, concarr actory	
			-BGT: BioGard™ anti-microbial white		
			Other Trim Features		
			-NS: NSF approved fixture		
			Lens Options		
			<b>-WA:</b> White acrylic (flat) diffuser instead; will produce wide flood distribution		



## **Dimensions**





Ceiling Cut-out 81/4" Dia.


## **Photometry - Installed Complete Fixture**

LM-79 IESNA Certified Photometry from Independent Lab

Photometry from I.T.L., Boulder, CO

▲ Cone of Light Key
Dia. (in ft.) shown is where FC value is half the FC at nadir.

Dist. Distance (Ft.) from fixture FC Footcandles at nadir (0°) Dia. Circle of light at 50% of FC





\*LED manufacturers maintain a tolerance of +/-7% on flux (lumens) and power (electrical) measurements.