

CATALOG # TYPE JOB NAME WATTAGE **VOLTAGE**

11" x 11" 2 Triple 57 WATT MAXIMUM FRS-11106

SOTHISPRODUCT 2 Lan **IS NO LONGER Feature**:

Lamp

 Designed for two 4-pin triple/four tul compact flu escent lamps: 57W triple/f ır tube.

Ballast: Mult Voltage

- · Installed ele protected. F lower wattages: Option -43.
- 120-277 mi i-volt; 50/60 Hz. THD < 10%.
- ClickQuick nnectors for easy service. wiring or see Option -84
- · Single circu
- -22°F (-30°C). Cold weath
- life protection circuit. End of lamp ed. Also see Options · Internally fu
- Reflector Specular Al
- Trim Assemb

Regressed

- Tapered alu flange or all (Option -40
- Prewired 14 GA (NEC) galvanized steel, UL listed. 1/2" and 3/4" knockouts.

Outlet Box

- Three year Limited Varianty Properties of the safety and the safet

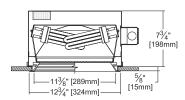
Recessed Square gressed Lens

cted Optional Trims:

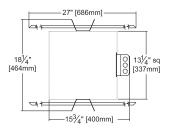
nite Grooveless Flare tion -40

Performance at a Glance

FRS-11106

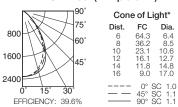


Option -40 Also Shown

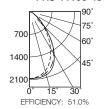



Ceiling Cut-out 121/4" Sq.

FRS-11106 (2 Triple 57W)



FRS-11106-43 (2 Triple 42W)





Cone of Light Key Distance from fixture

Footcandles (average) Dia. Circle of light at 50% of FC

* Dia. (in ft.) shown is where FC value is half the FC at nadir.

THE KIRLIN COMPANY

3401 EAST JEFFERSON AVENUE • DETROIT, MICHIGAN 48207-4232 (313) 259-6400 • Fax: (313) 259-9409 or (313) 259-3121 • www.kirlinlighting.com

RENAISSANCE SERIES COMPACT FLUORESCENT LIGHTING MAXIMUM WATTAGE

CATALOG NUMBER

2 Triple 57

FRS-11106



CATALOG # TYPE

JOB NAME WATTAGE VOLTAGE

11" x 11" 2 Triple 57 WATT MAXIMUM

FRS-11106

2 Lamp Square Regressed Lens Downlight

Features

Lamp

 Designed for two 4-pin triple/four tube amalgam compact fluorescent lamps:
 57W triple/four tube.

Ballast: Multi-Voltage

- Installed electronic high power factor, thermally protected. For lower wattages: Option -43.
- 120-277 multi-volt; 50/60 Hz. THD < 10%.
- ClickQuick connectors for easy service.
- Single circuit wiring or see Option -84.
- Cold weather -22°F (-30°C).
- End of lamp life protection circuit. RFI filter.
- Internally fused. Also see Options -FS, -FD.

Reflector

Specular Alzak® aluminum.

Trim Assembly

- Tapered aluminum black OptiGroove with white flange or all white smooth self-flanged trim (Option -40) as shown in section view.
- Regressed tempered prismatic C#73 lens.

Aluminum Housing

- Acrylic enameled. Rustproof: Exceeds 1000 hour ASTM 5% salt spray test.
- Lightweight: Minimizes ceiling load.
- Cool operation: Extends component life.
- Entire luminaire serviced through aperture.
- · Built-in plaster frame.

Outlet Box

 Prewired 14 GA (NEC) galvanized steel, UL listed. 1/2" and 3/4" knockouts.

Installation

- 27" galvanized hanger bars with adjustable mounting brackets (2) supplied.
- Recesses indoor or outdoor in covered locations.

UL, C-UL (Canada) Listings

- Wet, damp or dry locations, covered ceilings.
- Through-branch conductors (6 #12).

Three Year Limited Warranty

· Complete standard fixture and ballast.

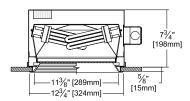
Recessed Square Regressed Lens

Selected Optional Trims:

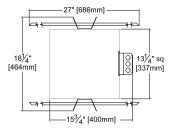
 White Grooveless Flare Option -40

Performance at a Glance

FRS-11106

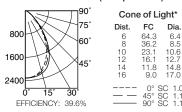


Option -40 Also Shown

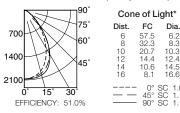


Ceiling Cut-out 121/4" Sq.

FRS-11106 (2 Triple 57W)



FRS-11106-43 (2 Triple 42W)



Cone of Light Key Distance from fixture

FC Footcandles (average)

Dia. Circle of light at 50% of FC

 Dia. (in ft.) shown is where FC value is half the FC at nadir.

THE KIRLIN COMPANY

3401 EAST JEFFERSON AVENUE • DETROIT, MICHIGAN 48207-4232 (313) 259-6400 • Fax: (313) 259-9409 or (313) 259-3121 • www.kirlinlighting.com

RENAISSANCE SERIES
COMPACT FLUORESCENT LIGHTING

MAXIMUM WATTAGE

CATALOG NUMBER

2 Triple 57

FRS-11106